

## **Preliminary Level B**

Entry #	 
Class: _	 

Description:\_

MO	VEMENT	TEST	DIRECTIVES	MAX PTS	POINTS	REMARKS
1	A X	Enter, Working Trot Halt, Salute	Straightness on centerline, balance in transition, quality of halt, immobility	10		
2	X C C-M-B B	Proceed Working Trot Turn right Continue Working Trot Turn right to X	Transition to Trot, contact, correct lateral bend in turns	10		
3	Х	30 Meter Circle right	Correct lateral bend on circle, impulsion, accuracy of figure	10		
4	X	30 Meter Circle left	Suppleness, change of lateral bend on circle, accuracy of figure	10		
5	X-E E-K-A A A-F	Continue Working Trot Continue Working Trot Transition to Working Walk Working Walk	Quality of Trot, balance in transition, relaxation	10		
6	F-E E-H	Lengthened Walk Working Walk	Lengthening of stride and frame, rhythm, transitions	10 x 2		
7	HG	Turn right Halt 3-5 seconds front axle at G	Balance in transition, quality of halt, immobility	10		
8	G	Rein Back 2-4 steps Walk forward	Willingness to step back, relaxation, contact	10		
9	G M B-X	Working Trot Turn right 20m half circle right	Balance in transition, quality of Trot, correct lateral bend	10		
10	X-E E-K-A	20m half circle left Continue Working Trot	Suppleness, change of lateral bend on circle, accuracy of figure	10		
11	A-F F-X-H H-C	Continue Working Trot Diagonal, Reins In one Hand for a few steps over X Continue Working Trot	Quality of Trot, rein handling, regularity	10		
12	C-M M-X-K K-A	Continue Working Trot Diagonal Lengthened Trot Working Trot	Lengthening of stride and frame, impulsion, transitions	10		
13	A G	Down Centerline Halt, Salute	Straightness, balance in transition, quality of halt, immobility	10		
			LEAVE ARENA	AT TROT		
			COLLECTIVE R	EMARKS		
	GAITS	Freedom and regularity. If team or pair: maintenance of even pace and equality of work.  Desire to move forward. Elasticity of steps. Relaxation of		10		
IMPULSION back. Engagement of hindqu		back. Engagement of hindqu	uarters.	10		
SUBMISSION Acceptance of the bit. Correct Attention and confidence. Carease of movements.		Attention and confidence. C		10		
DRIVER Use of aids, handling of reins, whi Driver's position.			s, whip and voice.	10		

Total

Points

Given

Factor: X 0.889

Factored Points: 160 minus\_

Excellent

9.0: Very Good 8.0: Good

7.0: Fairly Good

6.0: Satisfactory 5.0: Sufficient (marginal)

0:

Judges' Signature

4.0:	Insufficient
3.0:	Fairly Bad
2.0:	Bad
۱ ۸۰	Very Rad

<b>Penalties</b>	
------------------	--

Error of Course, Disobedience or Dismounting of Groom(s)

1st incident = 5 points

2nd incident =10 points 3rd incident = elimination

Other penalties \_\_

Total Points awarded by each Judge will be added together and divided

by the number of Judges to obtain the Average Total Points. The Average Total Points is then multiplied by the Factor indicated on the individual test. Conversion to Penalty Points is achieved by subtracting the Factored Average Total Points from 160. Total Penalties Points are determined by adding any penalties imposed by the Judge at C to Penalty Points.

Half Points may be awarded.

Not Executed

С	

\_\_ Penalties

\*Presentation removed by ADCS & scoring refigured.
© 2020 The American Driving Society, Inc.

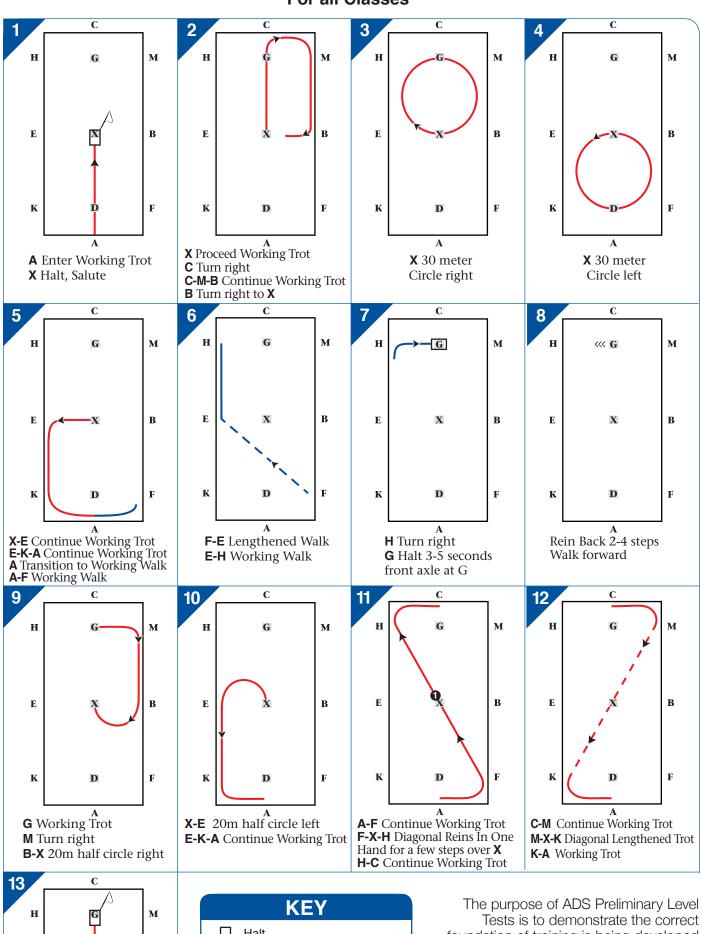
\*Maximum Points: 180

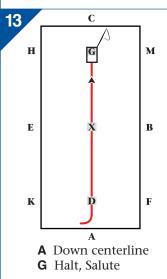
+ Errors \_

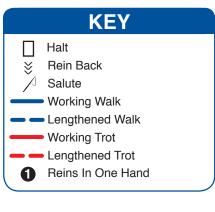
Final Penalty Points\_

Position

## Preliminary Level B - 80m Drivers View From A For all Classes







The purpose of ADS Preliminary Level
Tests is to demonstrate the correct
foundation of training is being developed
further: Rhythm, Relaxation, Contact,
Impulsion and Straightness. Acceptance of
the Bit, Activity of the Haunches, Balance
in Transitions, Lateral Bend, Longitudinal
Stretch and Lengthening of Stride should
be demonstrated.